


2022



Contents

Welcome		
Brand platform	05	
Design system	09	
Logo	10	
Logo clearance space	11	
Symbol	12	
Logo usage	13	
Logo don'ts	14	
Color	15	
Primary color palette	16	
Secondary color palette	17	
Color usage	18	
Color don'ts	19	

Typography		
Typography usage	22	
Typography don'ts	24	
Photography	2!	
Individual portraits	26	
Groups	27	
Current library	29	
Black and white	29	
Colored backgrounds	30	
Image treatment	31	
Data viz	32	
Data viz usage	33	

Design system	34
Design system: How to build	35
Design system: Examples	36
Design system: Alphabet	37
Design system don'ts	38
Gallery	41

Welcome

These guidelines are a practical set of ground rules to help you tell consistent and effective stories about Minds Matter Southern California. Every single communication, no matter small or big, is an opportunity to emphasize what's important to us and demonstrate how we deliver – every single day.

Discover directions on how to incorporate and use our visual identity system elements as well as guidance on our brand platform and the language and personality we use to tell our story.

Overview

Igniting individual potential, together

Minds Matter connects driven and determined students from low-income families with the people, preparation, and possibilities to succeed in college, create their future, and change the world.

















win tickets to Dodgers game RSVP below Thursday 9/15, 7-8 pm





Collectively, we are an unstoppable group of people dedicated to tackling the educational barriers that low-income minority students

Delmy



Kalayla 2020

Narrative

At Minds Matter So Cal, we believe in the potential and power inside each and every one of us. That students from low-income, underestimated communities deserve every opportunity to pursue their dreams. And what makes each of us unique is the single best source of our individual and collective strength.

That's why we commit to long-term relationships with students, cultivating a community of diverse volunteers, professionals, and educators. One that meets them with unwavering support and guidance to embrace their whole selves and unlock their full potential. Every day we listen, learn, and grow, celebrating their voices and uniting behind their dreams. Together, we spark the greatness inside each and every one of us, giving it space to thrive.

We specialize in creating equitable access to higher education, but our true goal is to eliminate systemic inequities and create long-term impact for our students, their families, and society. As a united community, we work to clear the path for each individual to make their unique mark on the world.

Promise

Ighiting individudi potential, together.

Values

we're open and inclusive

We're welcoming, warm, and authentic, inviting each individual to bring their whole selves and unique perspectives. We always keep an open mind, looking to learn from each other and elevate our diverse identities.

we're all in

We go all in, all the time—committing to our goals with unwavering dedication and focus. We're lifelong learners who are unafraid to tackle the tough challenges and conversations and do what it takes to achieve results.

we're dreamers and doers

We dream big about creating a better, more equitable world and hold ourselves accountable to make it happen for our students, each other, and society. With creativity and courage we turn barriers into opportunities and celebrate each win, big and small, along the way.

we're better together

We believe that strength comes from unity. That community and collaboration are essential to progress. And that only together, when everyone's voice is heard, can we affect change within everyday systems, our society, and our world.

Personality

empowering

We listen more than speak and express sincere confidence through action—elevating lived experiences, shining a light on achievements, and supporting people through challenges.

It is:
Confident
Motivating
Restorative

It isn't:
Conceited
Pushy
Corrective

courageous

We create brave spaces that allow for equitable participation and growth. We lean in to difficult conversations and respectfully challenge one another and ourselves, taking accountability and evolving as we learn.

It is:
Declarative
All-in
Open

It isn't:
Patronizing
Exhausting
Naive

inviting

We welcome people into our family and allow them the space to grow. Our communications strike a balance of lighthearted conversations and deep discussion. We meet one another with warmth, empathy, and patience.

It is:
Personable
Collaborative
Accepting

It isn't:
Invasive
Competitive
Saving

limitless

We think big and play bigger, believing in a better world. We exercise curiosity, challenge conformity, and speak in terms of possibilities. Our communications balance intelligence, creativity, and commitment.

It is:
Optimistic
Bold
Active


It isn't: Cheery Brash Aimless

Design system

Imagine a new journey

For centuries, the stars in our sky have been used to tell stories and guide us on new adventures. Similarly, Minds Matter students are writing their own stories and pursuing new paths every day.

This concept looks to capture the unique shapes and stories that make up constellations and apply them to a visual system that reflects the same individuality and distinct journey of each Minds Matter student and team member.



Logo

Our logo is the most prominent representation of our organization, people, and brand. Every time we apply our logo, it's an opportunity to represent how we show up for our audiences. That's why consistency and clarity is always the priority. The logo is simple, embodying the brand promise.

There are two versions of the logohorizontal and vertical. The horizontal logo should be used as the primary logo. The vertical logo should be used only in instances where there is a space constraint.



(iii)
MINDS MATTER
SOUTHERN CALIFORNIA

Horizontal logo

Vertical logo

Logo clearance space

It is important to place our logo prominently with ample clear space to ensure clarity. Clear space is an area free of any form of type or graphic. The minimum preferred clear space around the logo should be equivalent to the height of the 'M' in the logo.



Symbol

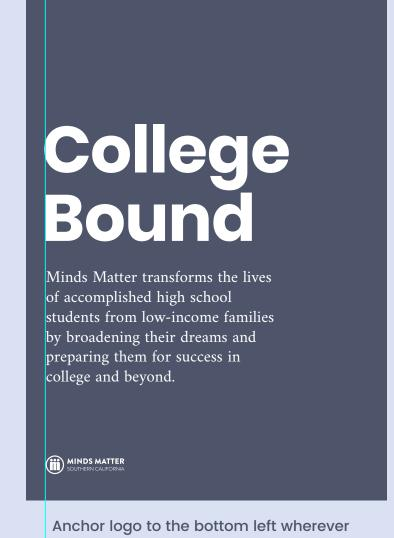
The logo and mark should be used in their simplest forms and in single colors. The color should be either the primary blue or in reverse, and no extraneous colors should be used.



Logo usage

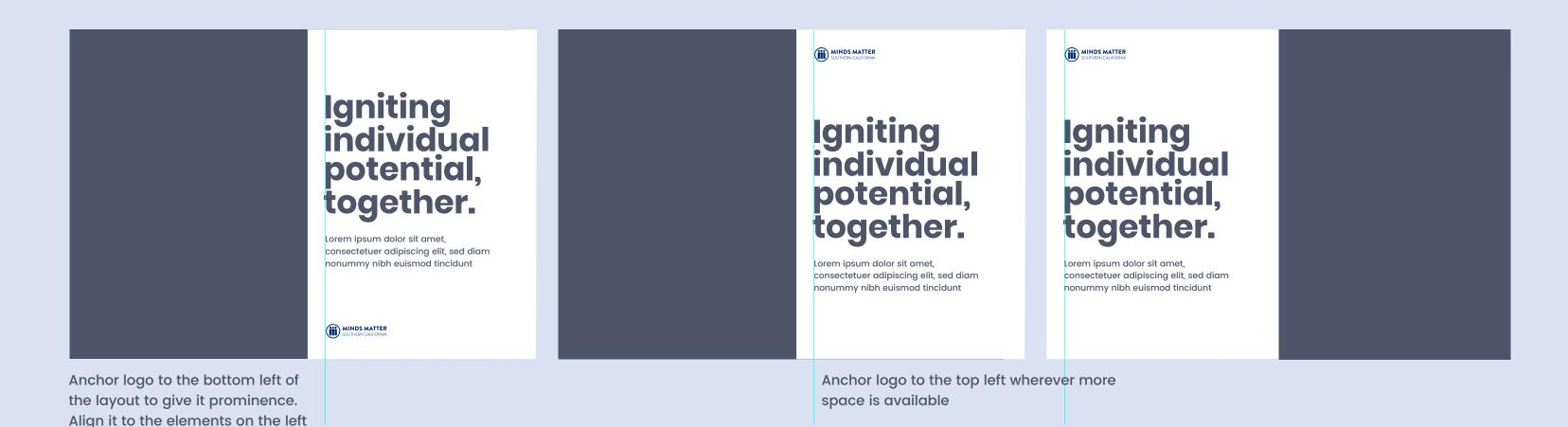
The logo should primarily be used on corners of collateral. It is left-aligned, and should only be centered in specific instances. It will work best when aligned with another prominent element on the page, such as a headline.





more space is available





MINDS MATTER
SOUTHERN CALIFORNIA

Minds Matter Guidelines | 2022 | 13

margin.

Logo don'ts

To ensure that the logo is used correctly and consistently, always ensure there is enough clear space around the logo. The logo is an artwork file that should never be altered, redrawn or modified in any way. These are some instances of logo usage that are not recommended.



Do not add prominent shadows to the logo.



Do not change the logo color even if it is from the approved color palette.



Do not stretch or distort the logo in order to fit it in narrower spaces.



Do not use the logo in color on busy imagery.



Do not separate the brand mark and type and reconfigure them in new combinations.



Do not separate the brand mark and type and reconfigure them in new combinations.



Do not change the mark color even if it is a color from the approved color palette.



Do not use the logo in color on darker backgrounds from the color palette as it compromises legibility.

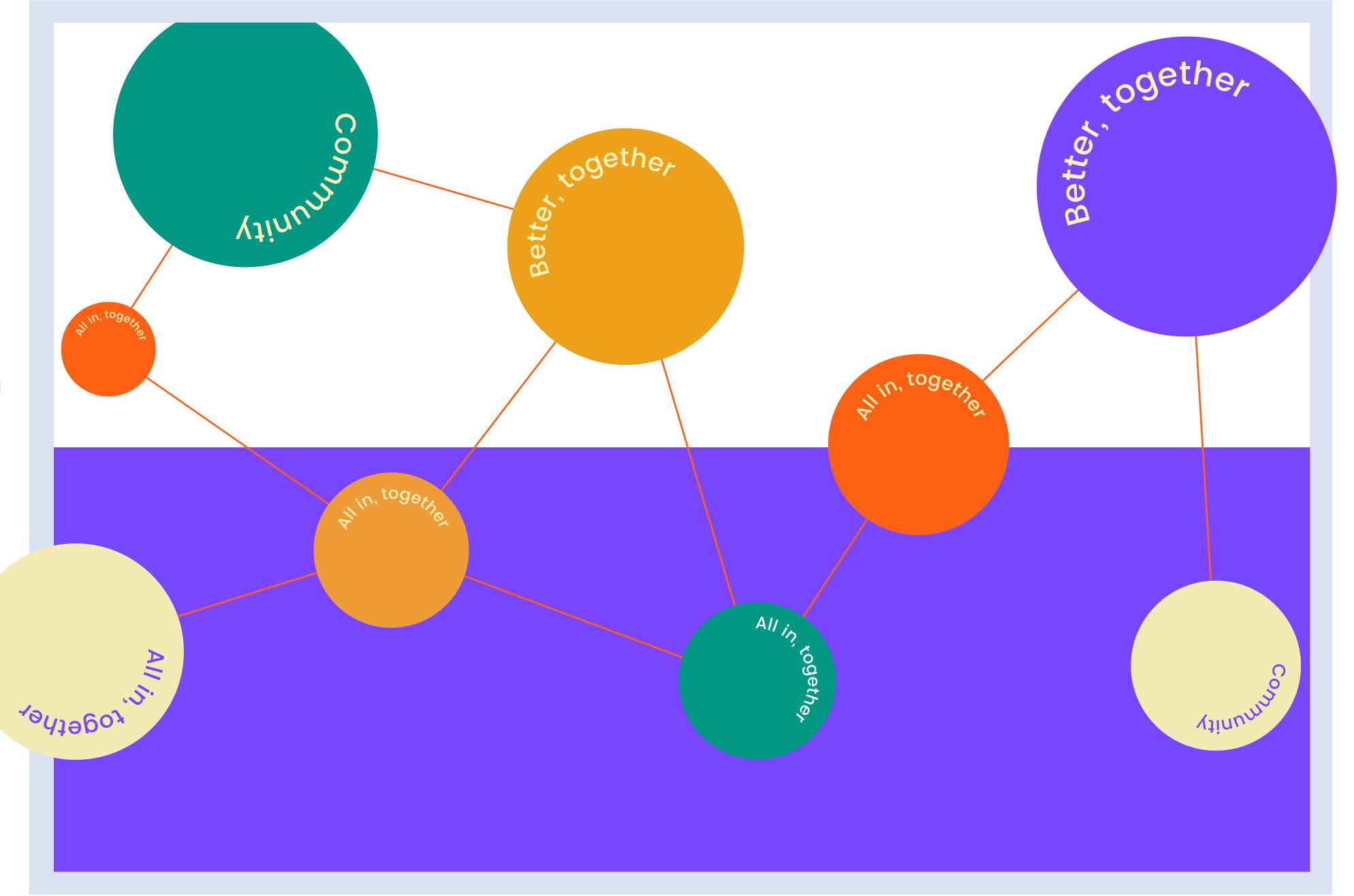


Do not remove Southern California from the logo.

Color

The Minds Matter color palette is bold and expressive, capturing the ambition and spirit of our students and the drive and commitment of our volunteers. It is both flexible and inclusive, encompassing a broad, rich spectrum.

In application, the colors are always balanced with the use of whites. They should always feel light and optimistic and never heavy or weighed down.



Primary color palette

The primary colors begin with the primary blue of the logo. The rest of the palette has a set of colors that is a mix of fresh, bold colors – together they create some unexpected combinations. A light pastel palette and the shades and tints of bluish grey help offset and balance the boldness with neutral colors where needed.

Night sky	Daffodil	Evergreen		
C 100 M 92 Y 24 K 14	C 5 M 5 Y 27 K 0	C 83 M 18 Y 57 K 2		
HEX 002C77	HEX FIE8C1	HEX 009784		
R 0 G 44 B 119 PMS 288	R 241 G 232 B 193 PMS 7499	R 0 G 151 B 132 PMS 3285		
Clementine	Flamingo	Koala		
C 0	C 10	C 73		
C 0 M 76 Y 100	M 29 Y 23	M 63 Y 40		
K 0 HEX FF6114	K 0 HEX E1B9B4	K 21 HEX 4E556B		
R 255 G 97 B 20	R 225 G 185 B 180	R 78 G 85 B 107		
PMS 165	PMS 7513	PMS 4137		
Sunrise	Amethyst	Moonstone		
C 4 M 44 Y 89	C 69 M 73	C 13 M 7		
		V 0		
K O	Y 0 K 0	Y 0 K 0		
K 0 HEX EE9C38 R 238 G 156 B 56	Y 0	Y 0		

Secondary color palette: Tints and shades

The color palette can be expanded through tints and shades. Tints and shades from our primary and secondary color palettes allow for flexibility when creating more detailed communication materials, such as data visualization. These tints and shades should be used judiciously and sparingly, and the primary color palette should be the most visible colors in the brand expression.

	Darkest	Darkest	Darkest	Darkest	Darkest	Darkest
	clementine	sunrise	daffodil	flamingo	amethyst	evergreen
	C 32	C 37	C 38	C 44	C 97	C 90
	M 94	M 68	M 32	M 48	M 96	M 45
	Y 98	Y 88	Y 43	Y 44	Y 8	Y 72
	K 45	K 36	K 1	K 7	K 1	K 45
	HEX 701C13	HEX 774828	HEX A39E8E	HEX 8E7B7B	HEX 343489	HEX 04493C
	R 112 G 28 B 19	R 119 G 72 B 40	R 163 G 158 B 142	R 142 G 123 B 123	R 52 G 52 B 137	R 4 G 73 B 60
	Darker	Darker	Darker	Darker	Darker	Darker
	clementine	sunrise	daffodil	flamingo	amethyst	evergreen
	C 27	C 30	C 25	C 36	C 84	C 90
	M 92	M 65	M 21	M 44	M 84	M 40
	Y 100	Y 91	Y 38	Y 38	Y 0	Y 70
	K 26	K 18	K 0	K 2	K 0	K 30
	HEX 932B16	HEX 9B5E31	HEX C1BBA0	HEX A58B8B	HEX 443BB2	HEX 046051
	R 147 G 43 B 22	R 155 G 94 B 49	R 197 G 187 B 160	R 165 G 139 B 139	R 68 G 59 B 178	R 4 G 96 B 81
Dark night sky	Dark	Dark	Dark	Dark	Dark	Dark
	clementine	sunrise	daffodil	flamingo	amethyst	evergreen
C 100	C 14	C 20	C 15	C 23	C 75	C 87
M 92	M 86	M 55	M 13	M 35	M 77	M 30
Y 37	Y 100	Y 93	Y 33	Y 29	Y 0	Y 64
K 37	K 4	K 4	K 0	K 0	K 0	K 12
HEX 022251	HEX CC4415	HEX C67E36	HEX D8D0AF	HEX C4A4A3	HEX 5D41D6	HEX 037C6A
R 2 G 34 B 81	R 204 G 68 B 21	R 198 G 126 B 54	R 216 G 208 B 175	R 196 G 164 B 163	R 93 G 65 B 214	R 3 G 124 B 106
Night sky	Clementine	Sunrise	Daffodil	Flamingo	Amethyst	Evergreen
Bright night sky	Light clementine	Light sunsirse			Light amethyst	Light evergreen
C 90 M 82 Y 0 K 0 HEX 1628D3 R 22 G 40 B 211	C 0 M 47 Y 63 K 0 HEX FF9D66 R 255 G 157 B 102	C 6 M 27 Y 47 K 0 HEX EDBE8E R 237 G 190 B 142			C 48 M 52 Y 0 K 0 HEX 9D80F9 R 157 G 128 B 249	C 68 M 0 Y 42 K 0 HEX 05CEB1 R 5 G 206 B 177
	Lighter clementine	Lighter sunsirse			Lighter amethyst	Lighter evergreen
	C 0 M 29 Y 33 K 0 HEX FCC0A2 R 252 G 192 B 162	C 3 M 18 Y 28 K 0 HEX F4D3B5 R 244 G 211 B 181			C 27 M 32 Y 0 K 0 HEX BAABF4 R 186 G 171 B 244	C 44 M 0 Y 25 K 0 HEX 71F4DB R 113 G 244 B 219

Koala

Moonstone

Color usage

Our color use should always be bold and bright but never heavy or muddy. Color use should focus on the main primary palettes for backgrounds, shapes, and typography. They should be combined carefully with photography to create a sense of optimism and balance.



Minds Matter connects driven and determined students from low-income families with the people, preparation, and possibilities to succeed in college, create their future, and change the world.



Imagine a new journey

Want to go to college?
Let us help you.



We are better together

Minds Matter works to transform the lives of accomplished high school students.




Congrats to our grads!















Color Don'ts

These are a few examples demonstrating what not to do with our color palette.



Minds Matter works to transform the lives of accomplished high school students from low-income families by broadening their dreams and preparing them for success in college and life.

Do not bring colors outside of the color palette into the system.



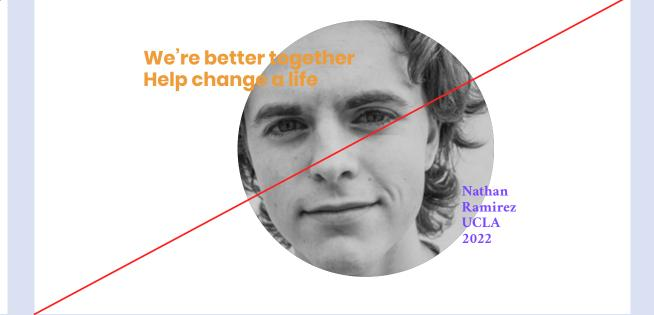
Do not use the color Night sky as a backgrounds color or use it very sparingly.

We are Minds Matter.

Do not use the headline in the manner shown with two lines each in a color.



Do not use the color Daffodil as a background color and do not reverse type within it, when using it as a circle.



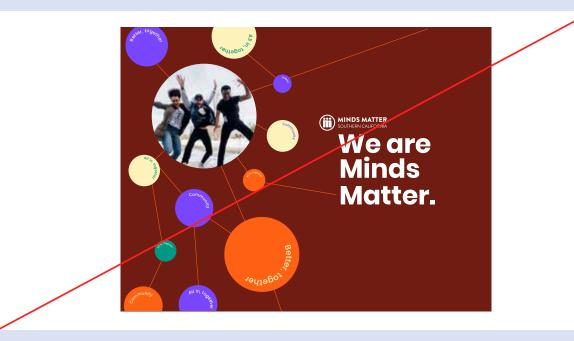
Choose colors for layered type to ensure legibility, when overlapped with photographs.



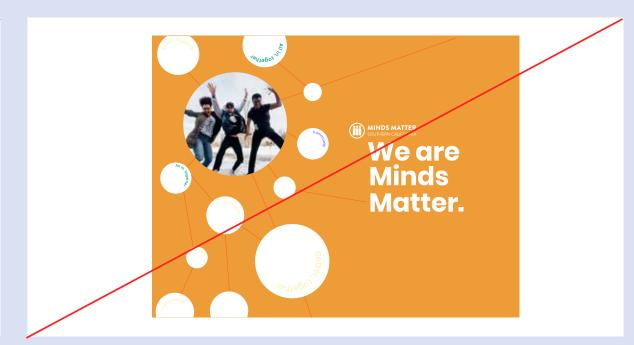
Do not create a cascade of a single color with tints or shades for headlines.



Do not use the constellation in multiple colors when a piece of collateral already has a headline in multiple colors.



Do not use one of the shades (dark colors) as a background color.



| 19

Do not use the constellation circles in white.

Typography

The primary font used in the Minds Matter So Cal design system is Poppins. It is a sans serif font with a cheery roundedness and a balanced structure that helps bring a sense of boldness and warmth.

Poppins is a Google font that can be downloaded for free and loaded easily across all types of computer systems.



DDINS

Semi Bold

Medium

Regular

Light

Typography

Amiri is a serif font that brings the element of depth and seriousness to the design system. It is not used as extensively as Poppins and is reserved only for body copy and smaller type.

Amiri is a Google font that can be downloaded for free and loaded easily across all types of computer systems.



Amiri

Bold

Medium

Typography usage

Poppins is mostly used in headlines but can also be used in body copy. It should always be used in short headlines with tight leading and spacing in the bold weight. These are some examples that show how it may be used in color.

We are Minds Matter.

We are Minds Matter.

We are Minds Matter.

We are Minds Matter.

Headlines can be in reverse on any of the bold colored backgrounds.

The lighter colors can also be used for headlines.

Not all color combinations work— so use these mixed combinations sparingly.

The color Dark night sky can be used as a headline but only on the brighter backgrounds.

We are Minds Matter.

We are Minds Matter.

We are Minds Matter.

We are Minds Matter.

The color Clementine on white is one of the primary color combinations.

Headlines created in a mix of colors should use colors that balance each other.

Single color headlines can be used in all the bolder colors of the color palette.

The color Dark night sky can be used for headlines, but sparingly.

We are Minds Matter.

We are Minds Matter.

We are Minds Matter.

We are Minds Matter.

The color Dark night sky background used sparingly can be paired with headlines in Clementine, or other bold colors. Headlines created in a mix of colors should be used on the color Dark night sky as a background.

Headlines in reverse also work well on the color Dark night sky background.

The lighter colors like Flamingo can also be used for headlines.

Typography usage

The bold Poppins headlines can be used in a variety of colors and colored backgrounds. They can be paired with Poppins as body copy or Amiri.

Our mission

Minds Matter connects driven and determined students from low-income families with the people, preparation, and possibilities to succeed in college, create their future, and change the world.

When the brighter colors like Clementine are used as headlines and body copy, the type should not be too small, to make sure it is legible.

Collectively, we are an unstoppable group of people dedicated to tackling the educational barriers that low-income minority students

Jane Gilmore 2022

face.

Virtual volunteer meet & greet

Learn about volunteers & get a chance to win tickets to Dodgers game RSVP below

Thursday 9/15, 7-8 pm

Quotes can be created in Poppins bold paired with Amiri. The quotation marks can be used as a bold graphic from either of the two fonts. To give more prominence to the headline, the colors can be mixed and the body copy can be the color Dark night sky to help it recede.

We're dreamers and doers

Minds Matter connects driven and determined students from low-income families with the people, preparation, and possibilities to succeed in college, create their future, and change the world.

College bound? Let us help.

Minds Matter works to transform the lives of accomplished high school students from low-income families by broadening their dreams and preparing them for success in college and life.

To give more prominence to the headline, the colors can be mixed and the body copy can be the color Dark night sky, to help it recede.

We're dreamers and doers

Minds Matter connects driven and determined students from low-income families with the people, preparation, and possibilities to succeed in college, create their future, and change the world.

The color Dark night sky can be used for both headlines and body copy together but it should be used in this combination sparingly.

The bold colors can be used in floods and both headlines and body copy can be reverse; but keep the sizes reasonable to maintain legibility.

Typography don'ts

The examples on this page demonstrate situations that are to be avoided when building typography.

We're dreamers and doers

Do not use Amiri as a headline font.

We're dreamers and doers

Do not use Poppins Light as a headline font.

Lorem ipsum dolor sit amet, consec tetur adipis cingdo

Minds Matter connects driven and determined students from low-income families with the people, preparation, and possibilities to succeed in college, create their future, and change the world.

Do not create very long headlines with Poppins Bold.

Minds Matter 2020 L Southern CA Fact Sheet More Information Please visit our website www.mindsmatterla.org Minds Matter connects driven and eletermined students from low-income families with the people, preparation, and possibilities to succeed in college, create their future, and change the world. Every student has the chance to explore their interests through summer programs at legging universities, and by taking advantage of professional experiences and internships through Minds Matter's corporate partnerships. Since 1991, Minds Matter has helped thousands of underserved students with our community of support is the heart of Minds Matter's vision for change. More than 250 volunteers give their time to Minds Matter every week as mentors, writing advisors, instructors, and social-emotional learning facilitators.

Do not use the color Evergreen, or any other colors other than color Dark night sky for body copy.

We're dreamers and doers

Minds Matter connects driven and determined students from low-income families with the people preparation, and possibilities to succeed in college, create their future, and change the world.

Do not use the color Daffodil or any of the light colors like Flamingo for copy since they won't be legible.

Minds Matter connects driven and determined students from low-income families with the people, preparation, and possibilities to succeed in college, create their future, and change.

Do not add extra leading to the body copy.

We're dreamers and doers

Do not add extra leading to the headlines.

We're dreamers and doers

Do not use the logo's font Brandon Grotesque for any copy.




Do not use a constellation alphabet as a drop cap in a sentence or a headline.

Photography

The heart of Minds Matter photography is our students and their aspirations. It captures their potential, optimism, and drive to do great things. Our photography should feel candid and joyful, and always depict real moments.

The photographs here are from unsplash. com – a free online image resource – and from Minds Matter So Cal's collection.









Photography: Individual portraits

The Minds Matter students here are shot with candor, compassion, and joy; these expressions are core to our photography system. When shooting individual portraits, be sure to use natural light and real settings where possible. Use fun backgrounds, like solid colored walls, graphic architecture, and murals. These will add to the overall visual interest.


Be sure to have the student in focus and play with the depth of field to make sure the student is the main point of emphasis. Joyous, natural moments will add to the overall optimism of our photography.


The photographs here are from unsplash. com – a free online image resource – and Minds Matter So Cal's collection.
































Minds Matter Guidelines | 2022 | 26

Photography: Groups

Students and volunteers can be shot in groups and pairs. Allow for moments of candid camaraderie and fun. A sense of movement or rhythm should come through, even if the frames are relatively static.

The photographs here are from unsplash. com – a free online image resource and Adobe stock.

























Photography: Current library

This is a selection of photographs from the Minds Matter library. This is meant to demonstrate purposeful cropping, framing, and an effective way to shoot group photographs. Where possible, add visual interest to photographs of pairs or groups and crop accordingly. Bring families and volunteers into the frames with students to help tell a complete story.




Photography: Black and white

Converting the photographs to black and white also help create a nice range to the available options. Not all photographs will lend themselves to black and white so be sure to choose photographs that have good lighting and balance. Always adjust contrast as needed.















Photography: Color backgrounds

If portraits have backgrounds that are distracting or busy, they can be used as cutouts. Solid background colors can be used from the Minds Matter color palette.



Background color: Moonstone



Background color: Evergreeen



Background color: Amethyst



Background color: Sunrise



Background color: Clementine



Background color: Moonstone



Background color: Evergreeen



Background color: Amethyst



Background color: Sunrise



Background color: Clementine



Background color: Moonstone



Background color: Evergreeen



Background color: Amethyst



Background color: Sunrise



Background color: Clementine



Background color: Moonstone



Background color: Evergreeen



Background color: Amethyst



Background color: Sunrise



Background color: Clementine

Photography: Image treatment

Where required, please color-correct the photographs so the lighting and skin tones are balanced and even.













Data viz

These instances of data viz demonstrate simple yet bold expression, aligned with the rest of the design system. Use the type and numbers as large bold graphics or as subtle supporting elements to charts.

In some instances, neutral colors, like color Dark night sky can help create more balance in a document or deck.



100%

75%

50%

25%

Minds Matter Guidelines | 2022 | 32

Data viz usage


Data viz helps bring visuals to life when paired with rich-colored backgrounds and headlines. In a document with multiple charts, colored backgrounds and headlines should be used with discretion — not everything needs bold, rich colors.






Design system

The design system is based on the rich, expressive, and forever–expanding world of the constellations and can go from simple to complex executions. As shown below and in other instances throughout these Guidelines, this graphic system has to be used carefully n order to remain balanced.

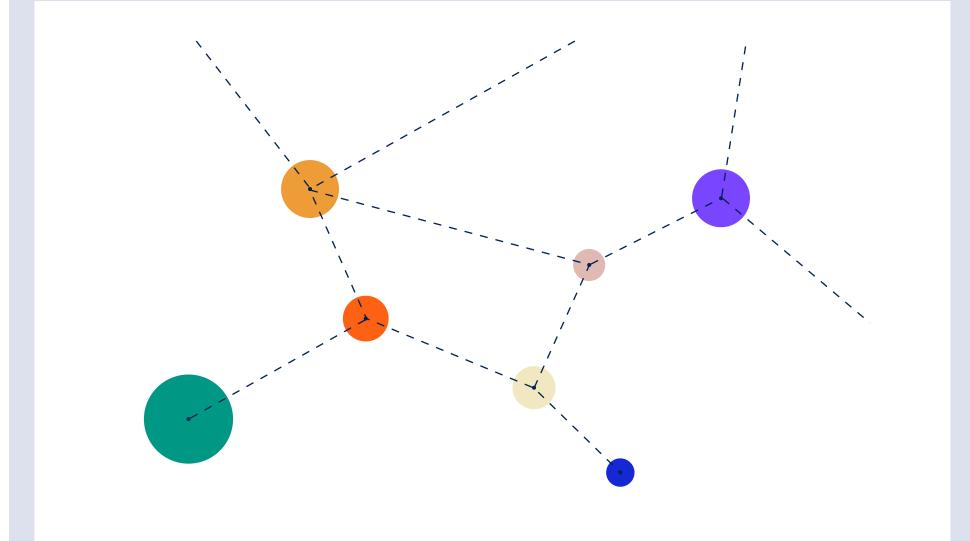


Design system: How to build

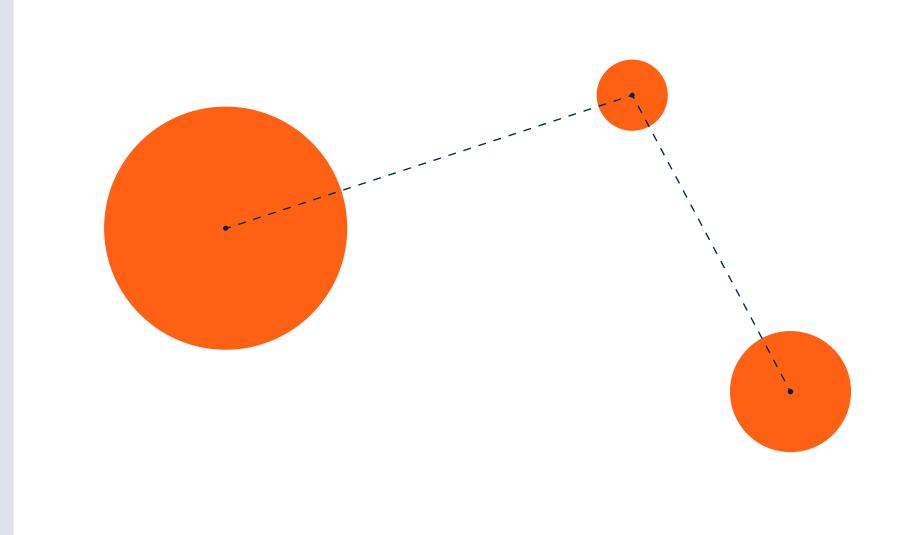
The constellation graphic can be built starting with a single circle, and then made more complex with the addition of colors, photography and backgrounds.



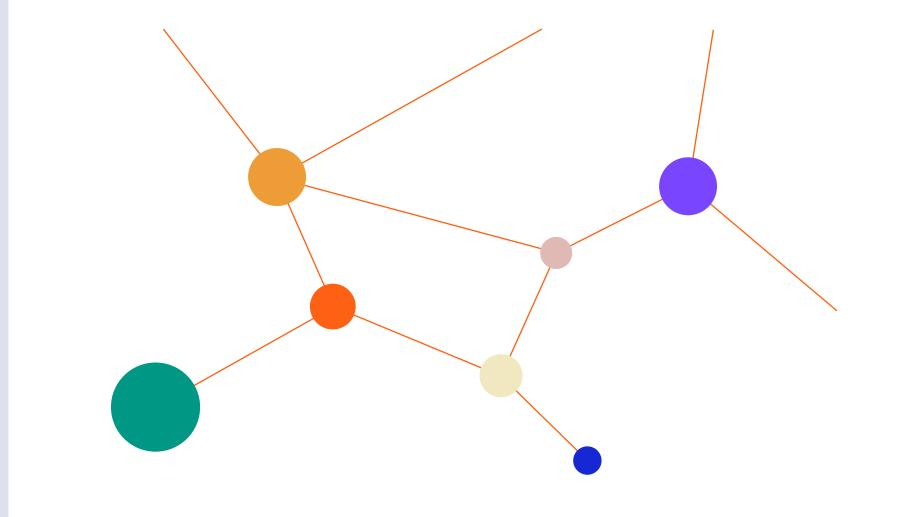
Create a circle in any color from the primary palette (not the two greys).



Keep adding circles as needed based on the space in the collateral; avoid placing them too close to each other.




Create more circles in contrasting sizes. Connect them with lines at the center of each one.




The colors can be different from each other or the same.

Design system: Examples

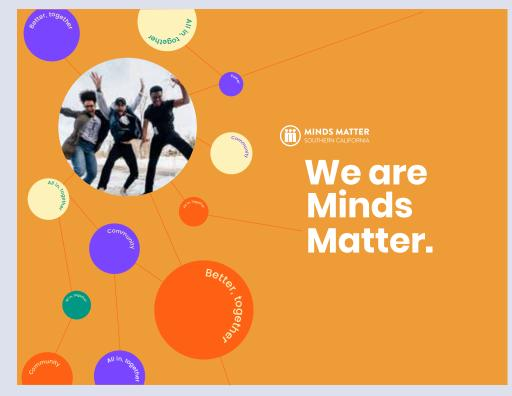
Here are some examples of how the constellation graphic can be used, from simple to complex executions, with photography, colored backgrounds, type, logos, and data.

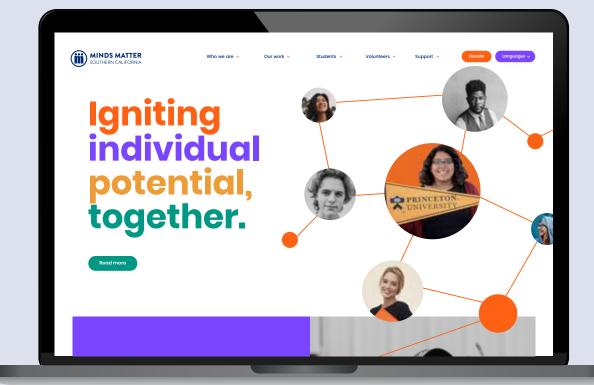











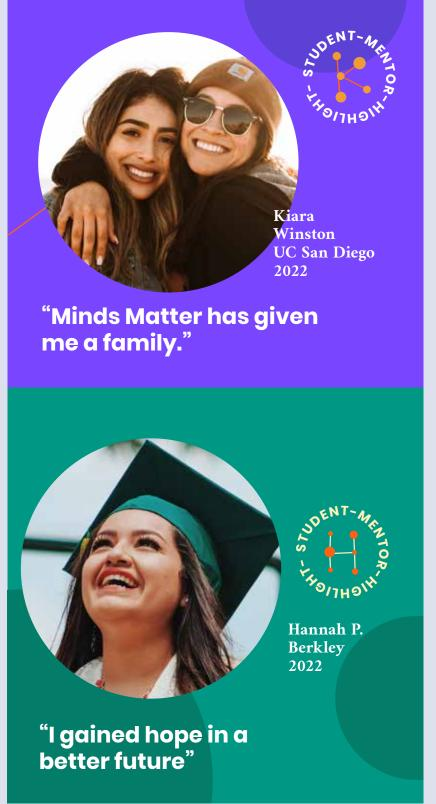



Design system: Alphabet


Our imagination allows us to see the many possibilities in the constellations. This lends itself to graphic forms that can be created with alphabets. These can be sprinkled throughout the design system.












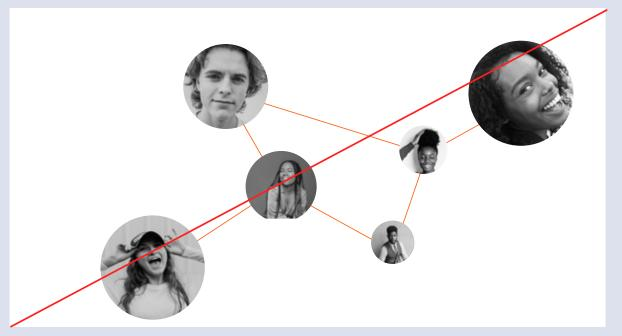
Visual Identity

Design system don'ts


Here are a few examples of what not to do when building the design system further.




Don't circles that are very similar in sizes, as they don't create enough depth.



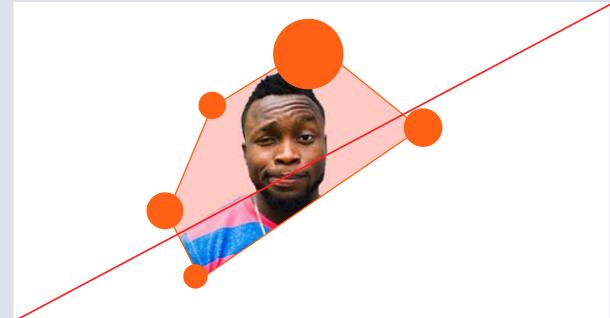
Don't use black and white photographs as a single graphic.



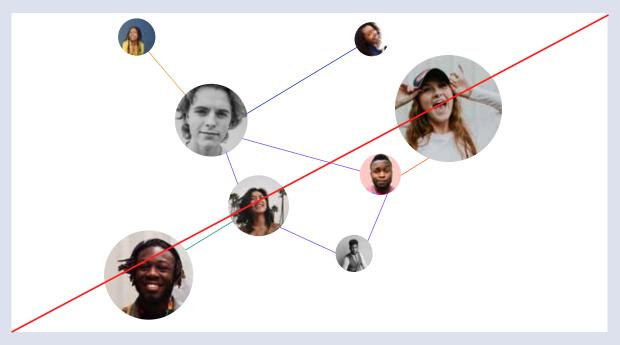
Don't apply colored circles to black and white photographs.



Don't use the space between lines as a container to place photography.



Don't use the space between lines as a container to place photography, even when it is a single image.



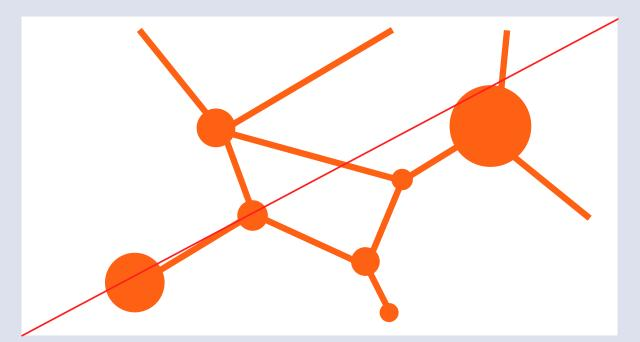
Don't create multi colored lines in a single graphic.



Don't use the color Night sky as the background color for collateral, if avoidable.



Don't use too many circles in a single graphic when combined with a single photograph, as it is distracting,

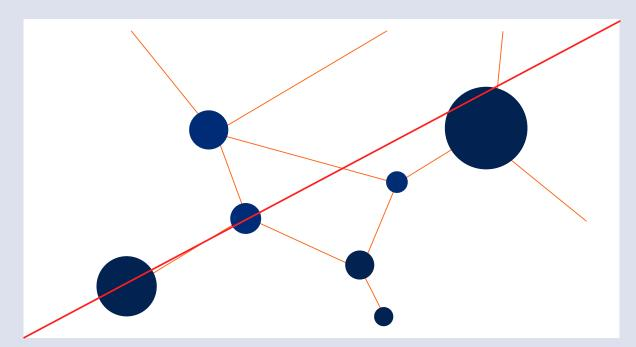


Don't make the lines too thick in proportion to the circles.

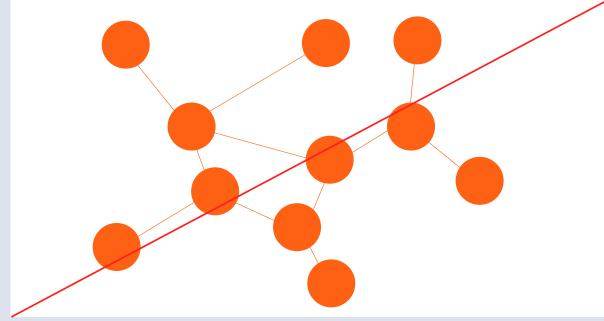
Visual Identity

Design system don'ts

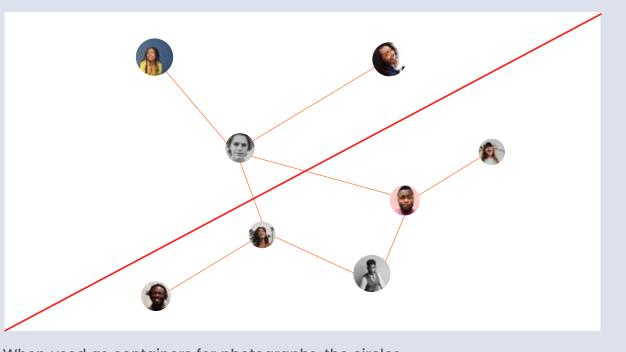
Here are a few examples of what not to do when building the design system further.



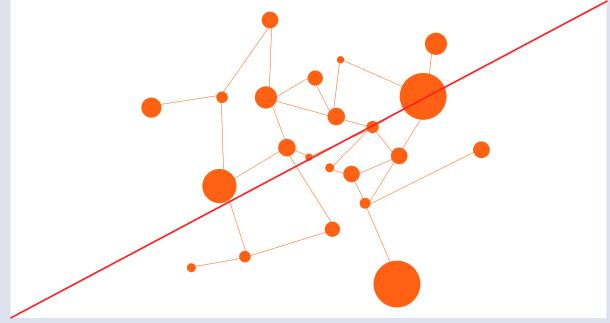
Avoid using all circles in one color and lines in another color. If the circles are in one color–the line should be in the same color.




The circles should never be the same size in a set.



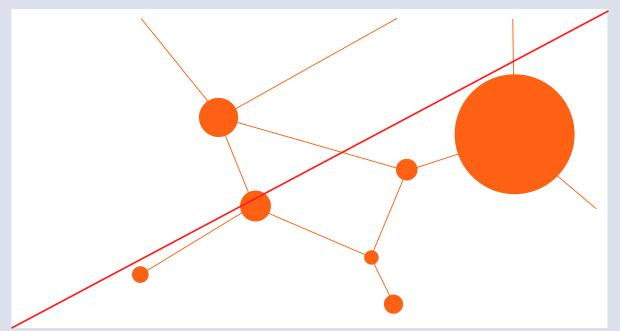
When used as containers for photographs, the circles should never be so small that the details in the photographs are lost.



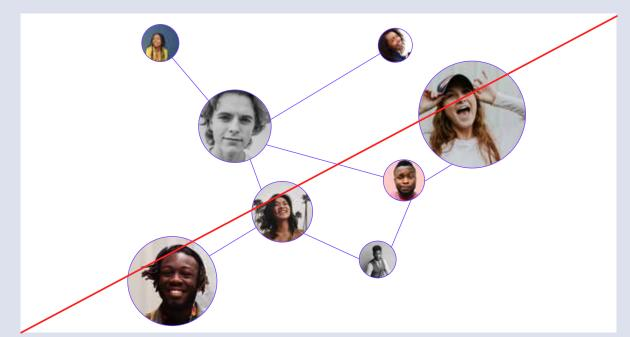
The constellation inspired graphic should not be too complex or have too many circles.



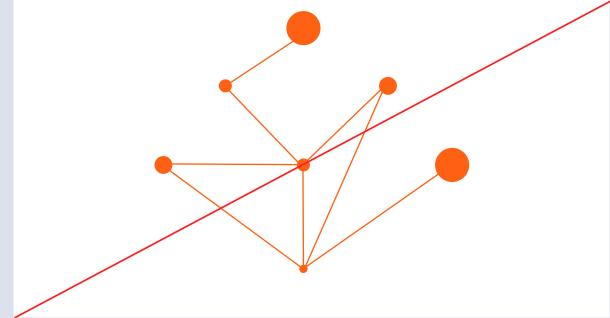
The alphabets created using the constellation graphic system should not overpower the photography they are paired with.



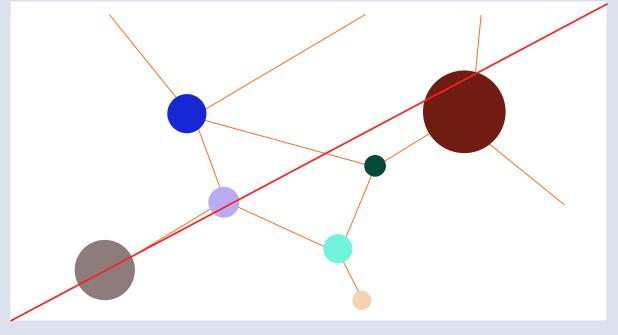
Avoid an excessive amount of size contrast between the largest and smallest circles.



When photographs are placed in the circles, they should not have a color outline.



The constellation graphic should not use only right angles and 45 degree angles.



The circles should not be created in the secondary color palette, consisting of tints and shades.

Design system: Illustration

Illustrations help bring our students, volunteers, and aspirations to life and enhance the design system. If possible, local artists from Southern California should be engaged to help bring a rich, vibrant, and local character. Including multiple styles will further enhance the stories being told.

The examples here show portraits. But illustrations can be also used to bring to life So Cal landmarks, professions, special events, occasions, significant days etc.

The illustrations shown here are for placement only and cannot be reproduced. They are only for the purpose of demonstrating how illustrations can be used. All illustrations are by Loris Lora, a first generation Latina illustrator and designer living and working in Los Angeles. **lorislora.com**



















Delmy 2019



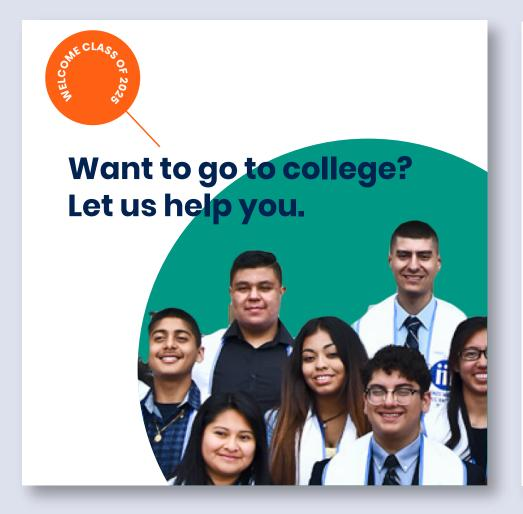
Minds Matter is an opportunity to make your dreams come true.

Kalayla 2020





Instagram



















Collectively, we are an unstoppable group of people dedicated to tackling the educational barriers that low-income minority students face.

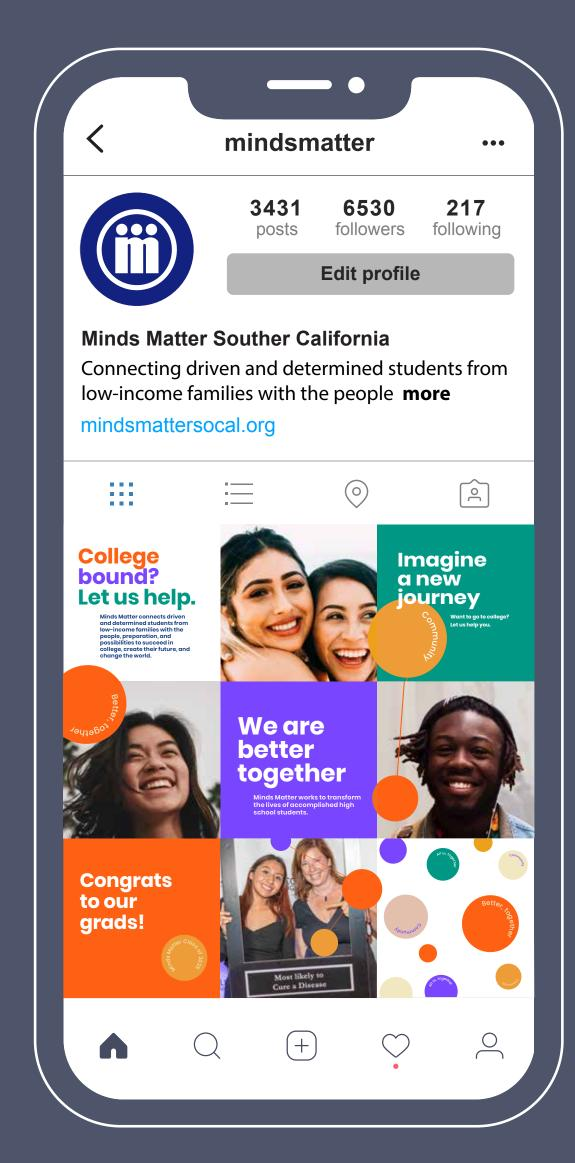
Delmy 2019

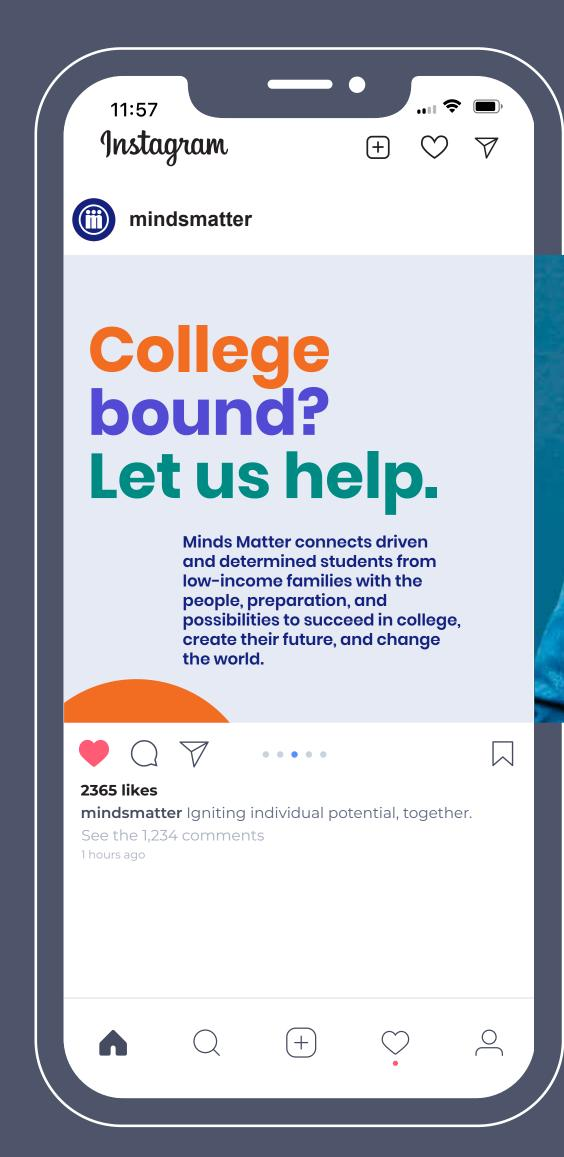


Minds Matter is an opportunity to make your dreams come true.

Kalayla 2020


Instagram







Collateral



Imagine anew journey

Minds Matter connects driven and determined students from low-income families with the people, preparation, and possibilities to succeed in college, create their future, and change the world.

Collateral



Minds Matter 2022

Southern CAFact Sheet

More Information
Please visit our website
www.mindsmatterla.org

Minds Matter connects driven and determined students from low-income families with the people, preparation, and possibilities to succeed in college, create their future, and change the world.

Every student has the chance to explore their interests through summer programs at leading universities, and by taking advantage of professional experiences and internships through Minds Matter's corporate partnerships. Since 1991, Minds Matter has helped thousands of underserved students reach their potential in high school, college, and beyond. Providing students with our community of support is the heart of Minds Matter's vision for change. More than 250 volunteers give their time to Minds Matter every week as mentors, writing advisors, instructors, and social-emotional learning facilitators.

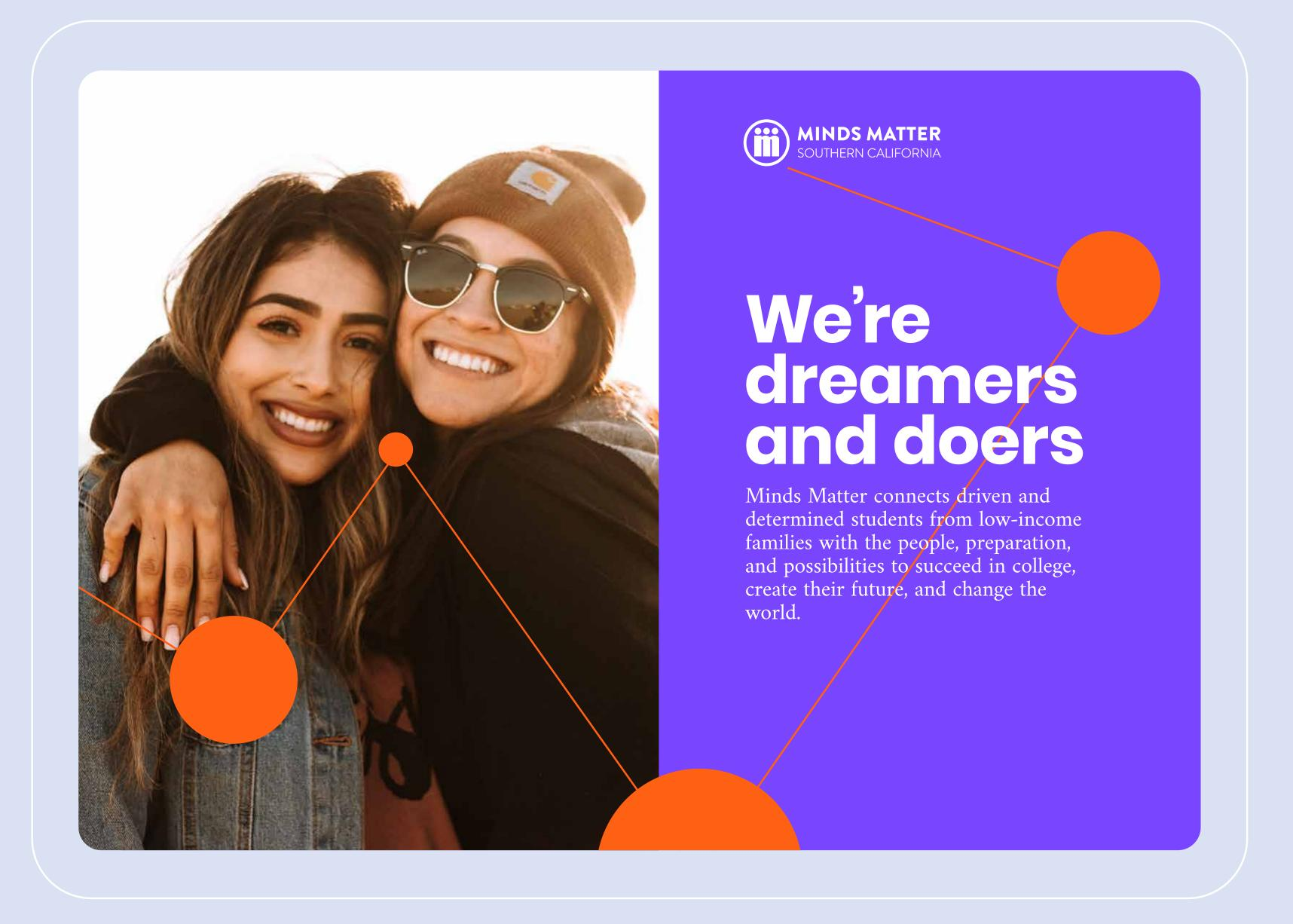


Deck covers





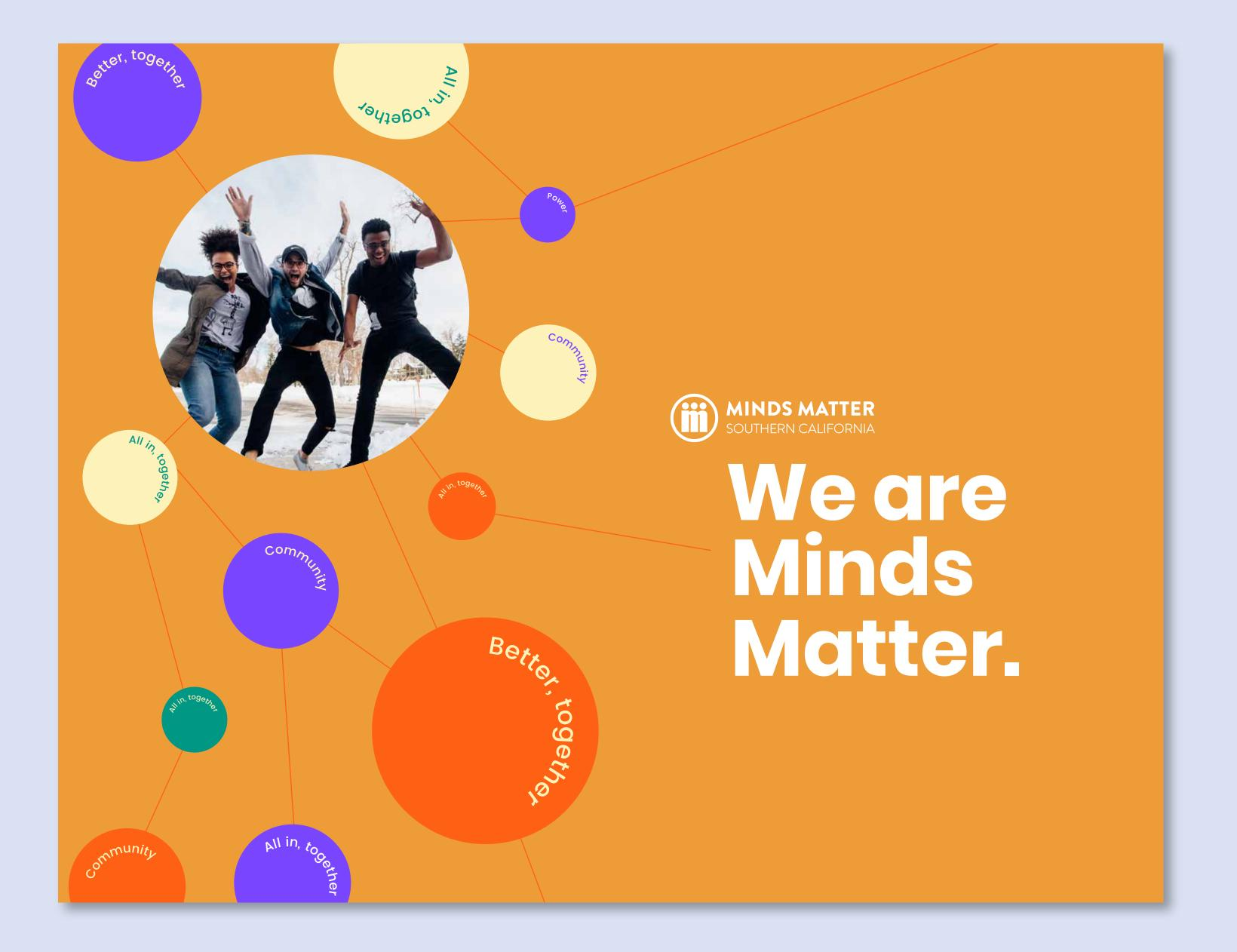
Deck



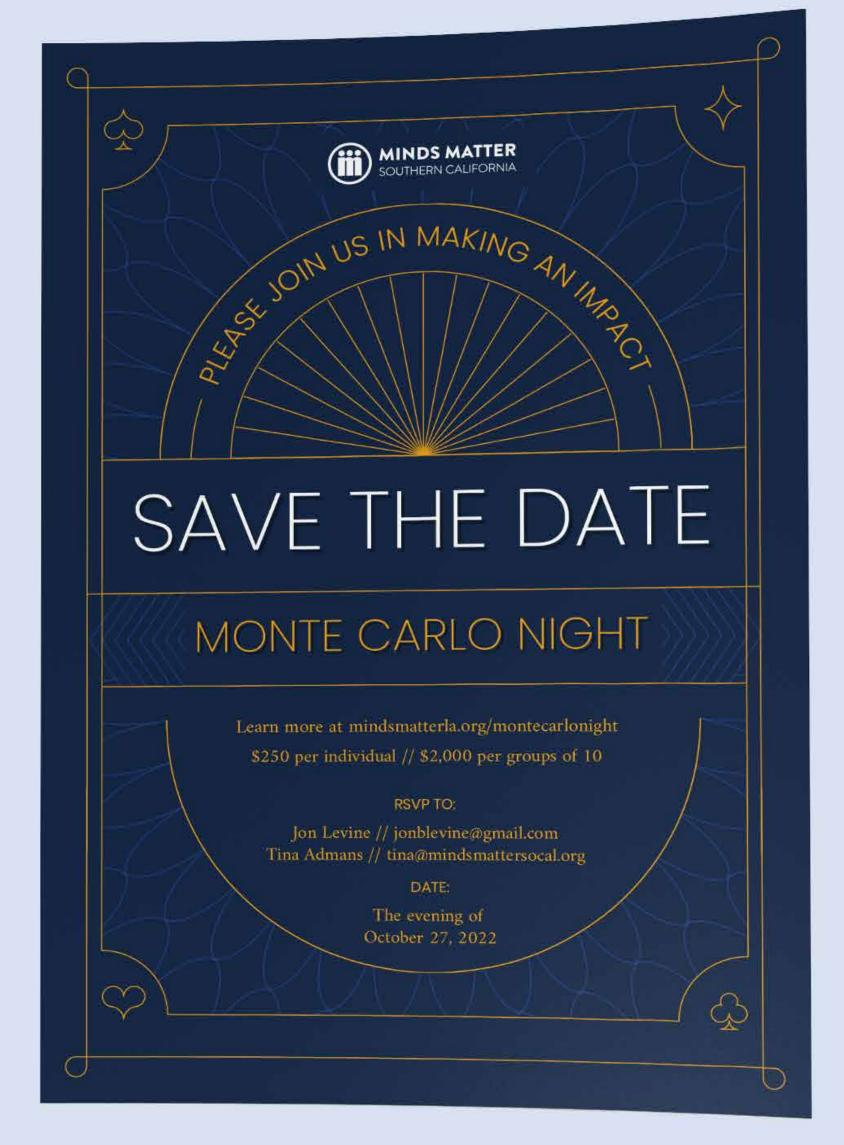
Data viz

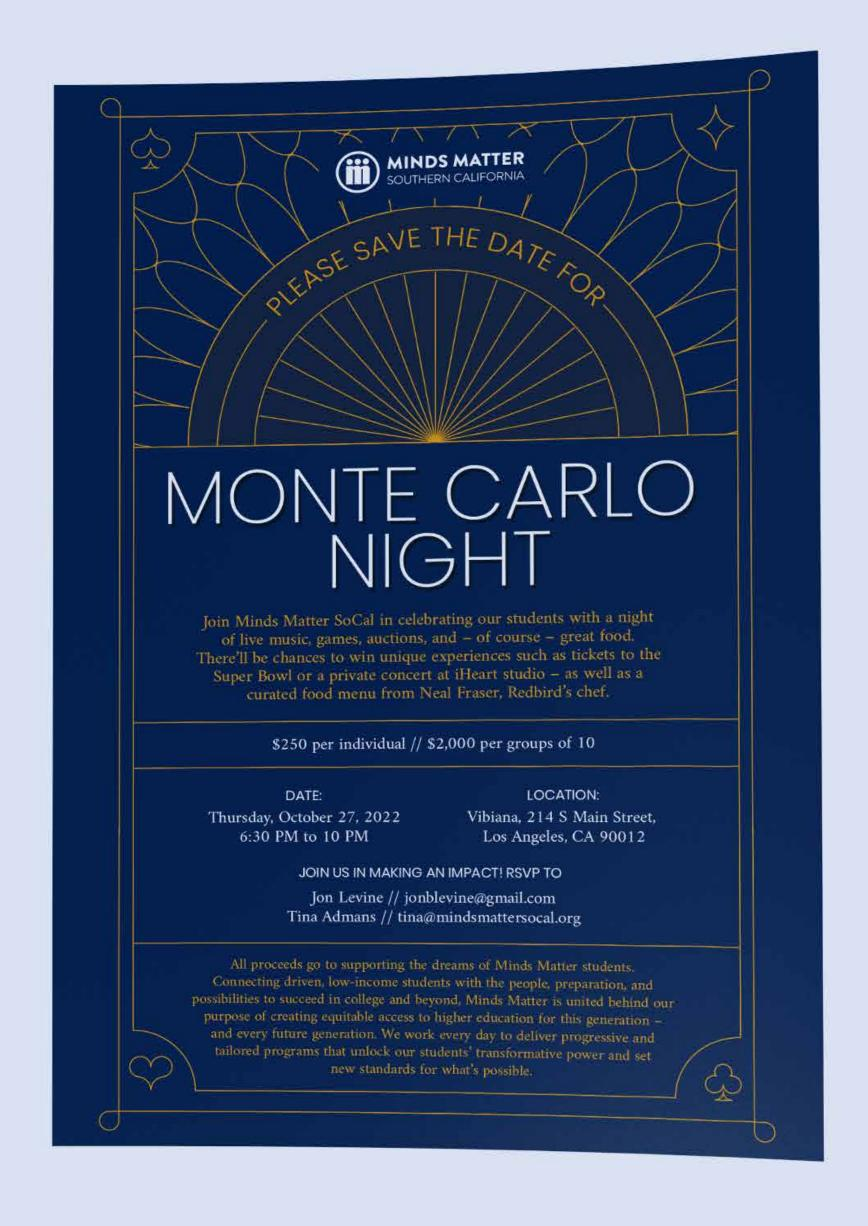


Deck cover



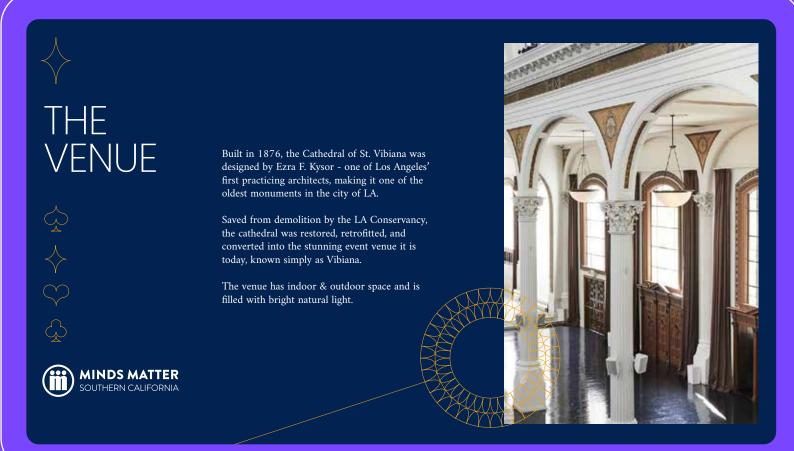
Event example: Invites

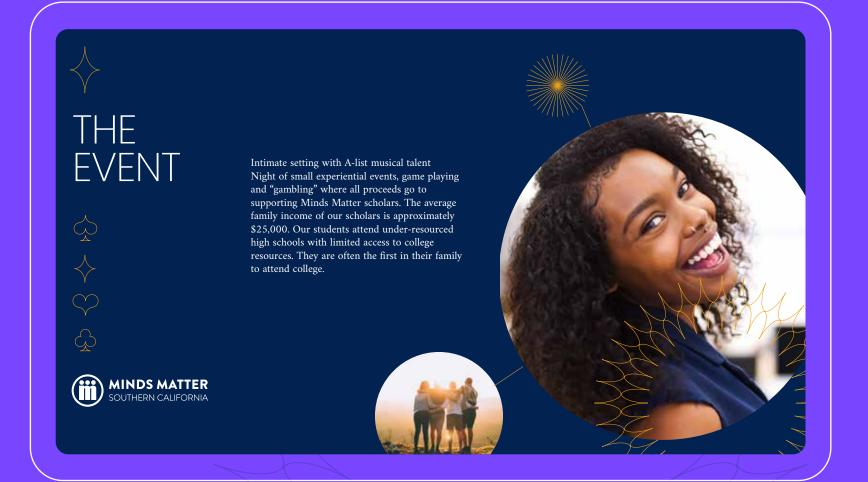




Event example: Deck







Tote bags







